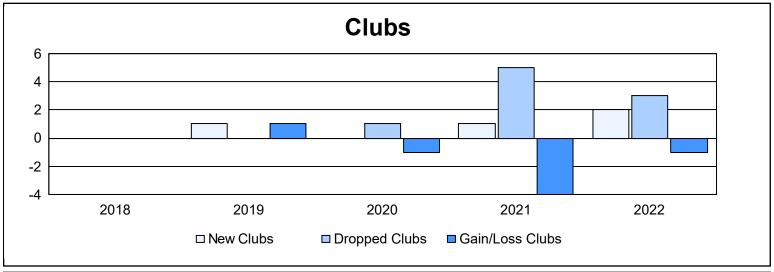
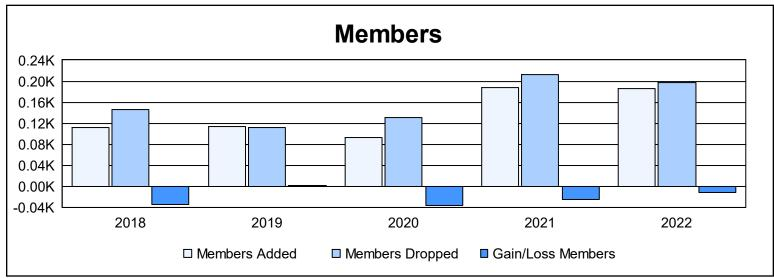
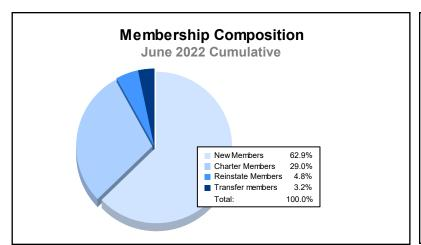
District 34 A

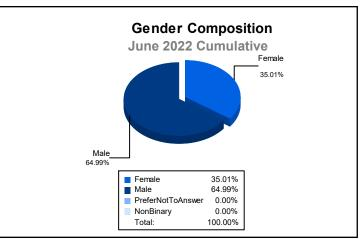
As of June 2022 Cumulative

Year	New Clubs	Dropped Clubs	Gain/ Loss Clubs	New Members	Charter Members	Reinstate Members	Transfer Members	Total Member Added	Total Members Dropped	Gain/ Loss Members
2017-2018	0	0	0	84	12	13	3	112	146	-34
2018-2019	1	0	1	84	21	3	5	113	111	2
2019-2020	0	1	-1	89	0	0	4	93	130	-37
2020-2021	1	5	-4	134	28	22	4	188	213	-25
2021-2022	2	3	-1	117	54	9	6	186	197	-11
Average	1	2	-1	102	23	9	4	138	159	-21









MBR0065 Page 2 of 2 3/8/2023 9:27:49AM